MORSTAR INC



12868 Farmington Road, Livonia, Michigan 48150, USA

Phone: +1-877-977-3732 FAX: +1-866-936-1782 Email: sales@morstar.com Website: www.morstar.com

LED Vapor Tight Light Specs



Features

- 1. Efficacy up to 130lm/w.
- 2. Continous dimming, dim to 10%.
- 3. Suitable for wet Location.
- 4. The driver ensures steady performance and long lifetime.
- 5. 5 year warranty on the entire luminaire.
- 6. Mounting: fixture may be surface, pendant, or stem mounted.
- 7. Standard lifetime: designed minimum 50,000 hours.

Applications

• Industrial and commercial applications.

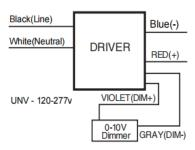
For use s as utility lighting, parking garage and stairwell lighting where meets applicable buliding and safety codes.

Model NO.	Voltage	Power	ССТ	Power	Efficacy	CRI	Lifespan	Certificate
MA-HVP481J	AC 120-277V	34/38/45W Adjustable	3500/4000/5 000K	0.9	130lm/W	80	>50000hrs	UL/cUL; DLC

Product Dimension

Model NO.	Length	Width	Depth
MA-HVP481J	47.2"	3.5"	3"

Wiring Diagram



MORSTAR INC



12868 Farmington Road, Livonia, Michigan 48150, USA

Phone: +1-877-977-3732 FAX: +1-866-936-1782 Email: sales@morstar.com Website: www.morstar.com

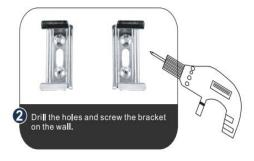
LED Vapor Tight Light Specs

Installation Manual

Surface Mounting



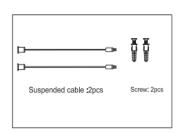




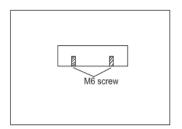




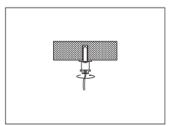
Suspension



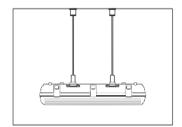
1 Check the suspension cable and screws.



Mark the bracket install hole's position on the wall. The distance is 280+/-20 mm for 2fT, 830+/-20mm for 4fT,1110+/-20mm for 5fT



3 Screw the suspension cable on the ceiling



Connect the drive to the electric supply, make sure the switch is off and the L/ GND/N connect correct, Please make sure metal cover to enclose the outlet box. done